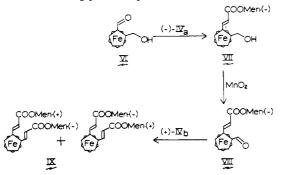
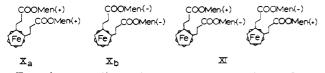


proceeded from (\pm) -1-formyl-2-hydroxymethylferrocene³ (VI and mirror image) with initial condensation of 1 equiv of (-)-IVa to yield 1-hydroxymethyl-2-(2-carbomenthoxy-trans-ethyl)ferrocene⁵ (VII). Oxidation with activated manganese dioxide gave the corresponding formyl compound⁵ VIII, which, after treatment with 1 equiv of (+)-IVa, gave a mixture of the pseudoasymmetric isomers, IX. Careful and extended fractional recrystallizations of the mixture from pentane resulted in its separation. The less soluble isomer,⁵ fluffy orange crystals, had mp 173.5-174.5° and $[\alpha]^{20}D$ 0° (c 0.250, ethanol). The more soluble isomer⁵ was obtained as deep red plates with mp 146–148° and $[\alpha]^{20}$ D 0° (c 0.250, ethanol). Melting of these isomers in admixture with each other and in admixture with each of the chiral isomers produced significant melting point depressions in each instance.



The members of a second set of isomers were obtained through individual catalytic hydrogenation of each isomer of the first set. Thus, (-)-Va and (+)-Vb each gave their saturated analog, (-)-Xa⁵ (viscous yellow oil, $[\alpha]^{2^2D} - 54.2 \pm 0.9^{\circ}$ (c 0.500, ethanol)) and (+)-Xb⁵ (viscous yellow oil, $[\alpha]^{2^2D} 56.3 \pm 1.0^{\circ}$ (c 0.450, ethanol)), respectively. And, the unsaturated, pseudoasymmetric isomers, higher melting and lower melting, were each hydrogenated to their pseudoasymmetric, saturated analogs,⁵ XI, mp 116-118°, $[\alpha]^{2^2D} 0^{\circ}$ (c 0.500, ethanol), and viscous yellow oil, $[\alpha]^{2^2D} 0^{\circ}$ (c 0.500, ethanol), respectively.



Experiments directed toward elaboration of the absolute configurations of the pseudochiral isomers are continuing and will be reported in a complete account of this work.

* After Aug 1, 1971 address correspondence to: Department of Chemistry, Louisiana State University in New Orleans, Lake Front, New Orleans, La. 70122.

Stanley I. Goldberg,* William D. Bailey

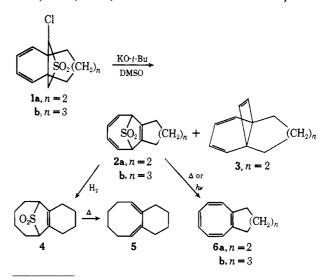
Department of Chemistry, University of South Carolina Columbia, South Carolina 29208 Received November 21, 1970

Novel Structural Rearrangements Attending the Dehydrohalogenation of Unsaturated Cyclic α -Halo Sulfones. The Synthesis of 9-Thiabicyclo[4.2.1]nona-2,4,7-triene 9,9-Dioxides¹

Sir:

Despite the unreactivity of α -halo sulfones in intermolecular nucleophilic displacement processes, their propensity for base-induced 1,3 elimination with ejection of halide ion, loss of sulfur dioxide, and formation of an olefinic linkage (the Ramberg-Bäcklund reaction²) is now well recognized.³ We now report an intriguing variation of the normal reaction pathways usually observed during the elimination of HX from α -halosulfones and, for simplicity, shall refer to these transformations as "bishomoconjugative Ramberg-Bäcklund rearrangements."⁴ The overall reaction provides a useful synthetic method for the controlled formation of polyunsaturated bridged sulfones and substituted cyclooctatetraenes.

When chlorosulfone $1a^{5,6}$ was treated with potassium *tert*-butoxide in dimethyl sulfoxide at room temperature for 20 min, bridged tricyclic sulfone 2a, mp 167.5– 169° dec,⁷ was obtained in 56% yield after recrystallization from ether-hexane. Only a trace amount of "normal" Ramberg-Bäcklund product $3^{5a,8}$ was produced under these conditions. The structure assigned to 2a rests firmly on spectroscopic and chemical evidence. Thus, the substance was shown to possess extended conjugation by the ultraviolet spectrum $[\lambda_{max}^{CH_{30}H} 282 \text{ nm} (\epsilon 2100)]$ and the presence of the sulfone group was apparent from intense infrared bands at 1310, 1145, 1135, and 1100 cm⁻¹. The nmr spectrum



(1) α -Halo Sulfones. XX. For the previous paper in this series, see L. A. Paquette and R. W. Houser, J. Amer. Chem. Soc., in press. (2) L. Ramberg and B. Bäcklund, Ark. Kemi, Mineral. Geol., 13, 27

(1940); Chem. Abstr., 34, 4725 (1940).
(3) (a) L. A. Paquette, Accounts Chem. Res., 1, 209 (1968); (b) F. G.

Bordwell, *ibid.*, **3**, 281 (1970). (4) No necessary mechanistic relationship is implied in this phraseology.

(5) (a) L. A. Paquette and J. C. Philips, *Chem. Commun.*, 680 (1969);
(b) L. A. Paquette, R. E. Wingard, Jr., J. C. Philips, G. L. Thompson,

L. K. Read, and J. Clardy, J. Amer. Chem. Soc., in press. (6) The rearrangement is equally successful with either of the two pure

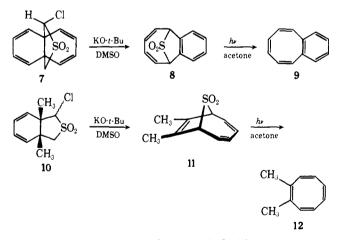
isomers (which undergo equilibration under the reaction conditions), or the corresponding mixture.

(7) All new compounds cited herein gave acceptable ($\pm 0.3\%$) combustion analysis values.

(8) L. A. Paquette, J. C. Philips, and R. E. Wingard, Jr., J. Amer. Chem. Soc., in press.

(CDCl₃) was characterized by broadened multiplets centered at δ 5.95 (4, vinyl), 3.68 (2, bridgehead), 2.13 (4. allylic), and 1.74 (4. methylene). Catalytic hydrogenation of 2a over 10% Pd/C in ethyl acetate solution at atmospheric pressure resulted in the rapid uptake of 2 equiv of hydrogen to yield tetrahydrosulfone 4: mp 138-139°;⁷ $\delta_{TMS}^{CDC1_3}$ 3.55 (br s, 2, bridgehead) and 1.6-2.4 (m, 16, methylene). Gas-phase pyrolysis of 4 at 500° and 10 mm (contact time \sim 1 sec) produced diene 5⁹ which when hydrogenated afforded a mixture of cis- and trans-bicyclo[6.4.0]dodecanes in a 5:1 ratio. This mixture was also obtained by catalytic reduction (5% Rh/Al₂O₃ in HOAc, 60°, 50 psig) of benzocyclooctene. The gas-phase pyrolysis of 2a (400°, 10 mm) likewise resulted in sulfur dioxide expulsion with concomitant formation of fused cyclooctatetraene 6a:7 $\lambda_{\max}^{isooctane}$ 280 nm (ϵ 290); $\delta_{TMS}^{CDC1_3}$ 5.50-5.97 (m, 6) and 1.5-2.5 (br m, 8).

Compelling evidence for the generality of the title rearrangement was derived from the analogous behavior of chlorosulfones **1b**, **7**, and **10**. Specifically, brief exposure of **1b**^{5b} to potassium *tert*-butoxide in dry dimethyl sulfoxide at 25° gave in 56% yield sulfone **2b**: mp 149.5–150.5°;⁷ $\delta_{\text{TMS}}^{\text{CDC13}}$ 5.90–6.10 (m, 4), 3.73–3.97 (m, 2), 2.22–2.58 (m, 4), and 1.35–1.95 (m, 6). Photolysis of **2b** (450-W source, acetone solution, Corex filter, 60 min) gave **6b**:⁷ $\delta_{\text{TMS}}^{\text{CDC13}}$ 5.53–5.90 (m, 6), 2.0–2.5 (m, 4), and 1.57 (br s, 6). Like treatment of 11-chloro-12-thia[4.4.3]propella-2,4,7,9-tetraene 12,12-dioxide (**7**)^{5b,10} conveniently gave rise in 68% yield to **8**: mp 269–271° dec;⁷ $\lambda_{\text{TMS}}^{\text{CaHsOH}}$ 267 sh (ϵ 2280), 273 (2470), and 278 sh nm (2280); $\delta_{\text{TMS}}^{\text{TMSD-d6}}$ 7.43 (s, 4), 5.93 (br s, 4), and 4.90–5.07 (m, 2). Photolysis of **8** in acetone solution (Hanovia 200-W source, Vycor) led rapidly to benzocyclooctatetraene (**9**),¹¹ thereby confirming the gross structure of this sulfone. Finally, the bicyclo-



chlorosulfone 10⁷ led with equal facility to 11, mp 201.5° dec,⁷ which displays nmr absorptions (CDCl₃) at 5.83–6.08 (m, 4), 3.62-3.95 (m, 2), and 1.88 (s, 6). Photolysis of 11 in acetone solution afforded 1,2-dimethylcyclooctatetraene (12), identical with an authentic sample.¹²

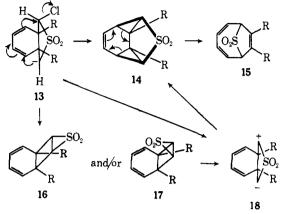
A plausible mechanistic pathway available for the conversion of these α -chlorosulfones to derivatives of

- (9) D. J. Cram and N. L. Allinger, J. Amer. Chem. Soc., 78, 2518 (1956).
- (10) L. A. Paquette and J. C. Philips, ibid., 91, 3973 (1969).

(11) L. Friedman and D. F. Lindow, *ibid.*, 90, 2329 (1968). A direct comparison of samples from the two routes was made.

(12) A. C. Cope and H. C. Campbell, *ibid.*, 73, 3536 (1951).

9-thiabicyclo[4.2.1]nona-2,4,7-triene 9,9-dioxide involves initial conversion to the derived carbanion 13 with subsequent or concomitant bishomoconjugative 1,8 displacement of chloride ion to afford annelated dicyclopropylsulfones such as 14. Such intermediates, not unexpectedly,¹³ are subject to $[\sigma 2_s + \sigma 2_s + \pi 2_s]$ bond reorganization for reasons of steric strain relief,



this operation providing direct access to 15. Accordingly, on this basis, the proximity of the diene functionality to both the developing α -sulfonyl carbanion center and the site of ultimate nucleophilic displacement is seen to offer a kinetically favorable alternative to the competing 1,3-elimination process customarily exhibited by these systems.^{5,8,10}

Alternatively, it is likely that episulfones such as 16 and 17 may intervene, but in a polar aprotic medium like DMSO they suffer carbon-carbon bond cleavage of the three-membered ring¹⁴ more rapidly than SO₂ expulsion. In this eventuality, intramolecular trapping of zwitterion 18 by the proximate diene unit is required to be appreciably more efficient than loss of SO₂.¹⁵ A final possibility is that by using DMSO as solvent, formation of zwitterion 18 may be favored equally well by subsequent ionization of 13.¹⁶

We hope to report on the generality of related "bishomoconjugative rearrangements" and on the chemistry of 9-thiabicyclo[4.2.1]nona-2,4,7-triene 9,9-dioxides at a future date.

Acknowledgment. Appreciation is expressed to the donors of the Petroleum Research Fund, administered by the American Chemical Society, and Eli Lilly and Company for partial support of this research.

(13) For somewhat analogous skeletal rearrangements, consult: (a) W. von E. Doering and J. Rosenthal, *ibid.*, **88**, 2078 (1966); (b) W. Grimme, H. J. Riebel, and E. Vogel, Angew. Chem., Int. Ed. Engl., 7, 823 (1968); (c) M. Jones, Jr., and B. Fairless, Tetrahedron Lett., 4881 (1968); (d) L. A. Paquette, G. R. Krow, and J. R. Malpass, J. Amer. Chem. Soc., **91**, 5522 (1969); (e) R. T. Seidner, N. Nakatsuka, and S. Masamune, Can. J. Chem., **48**, 187 (1970); (f) W. von Philipsborn, J. Altman, E. Babad, J. J. Bloomfield, D. Ginsburg, and M. B. Rubin, Helv. Chim. Acta, **53**, 725 (1970), and additional references cited in these papers.

(14) Examples of such processes in closely related three-membered heterocyclic molecules are widespread. For summaries of references, see W. C. Agosta and A. B. Smith, III, *Chem. Commun.*, 685 (1970); J. W. Lown and K. Matsumoto, *ibid.*, 692 (1970).

(15) In the case of 16, it is possible that the conversion to 14 could be a concerted $[\sigma_{2s} + \pi_{2s}^2 + \pi_{2s}^2]$ reaction. (16) When *tert*-BuOK in ether is employed, the diene unit does not

(10) When *tert*-BuOK in ether is employed, the diene unit does not intercept the loss of SO_2 , ^{5a}

(17) National Institutes of Health Predoctoral Fellow, 1969-1971.

Leo A. Paquette,* Robert E. Wingard, Jr.,¹⁷ Robert H. Meisinger Department of Chemistry, The Ohio State University Columbus, Ohio 43210 Received November 21, 1970